# A 4-D Hospital Price Scan: Preview of a National Employer-led Transparency Study

## NATIONAL HOSPITAL PRICE TRANSPARENCY CONFERENCE: PATH TO AFFORDABILITY

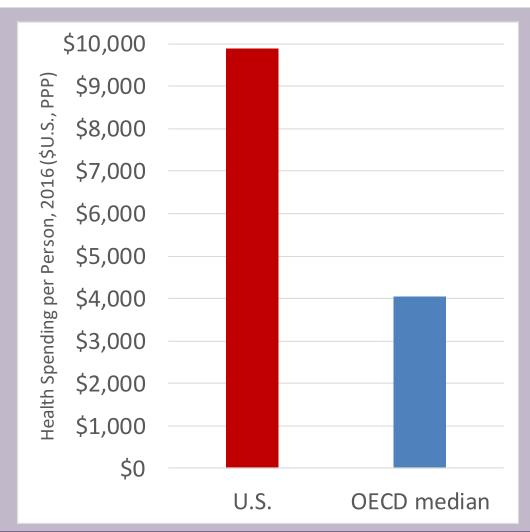
MARCH 5, 2019

CHAPIN WHITE CHRIS WHALEY

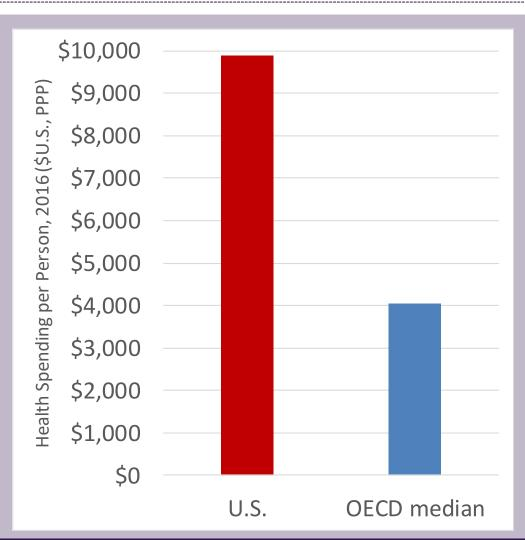
This briefing represents the views of the author, and not RAND or RAND's funders.



## "It's Still the Prices, Stupid"



## Private Hospital "It's SMM the Prices, Stupid"

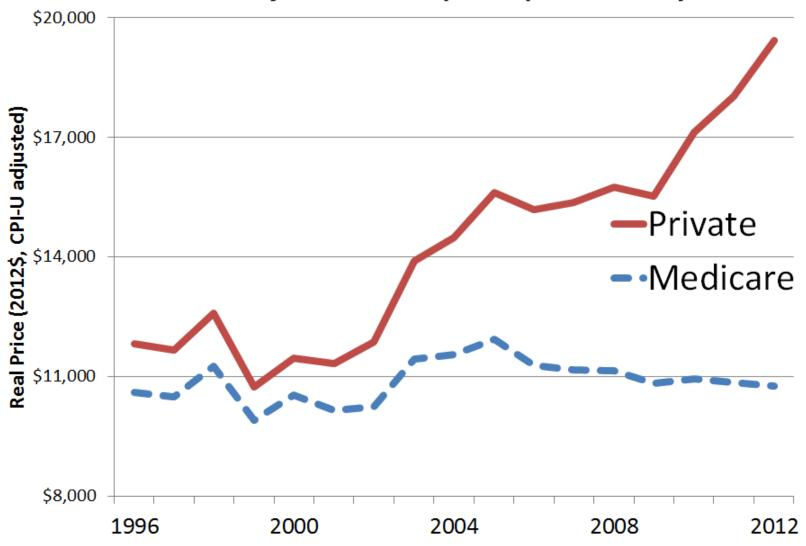


- Why private health plans?
  - persistently high growth in spending per capita
- o Why hospitals?
  - \$1.1T industry
  - private prices high, rising, and widely varying

## What Do We Know Already?

- Prices paid by private health plans
  - higher and growing faster than Medicare





## What Do We Know Already?

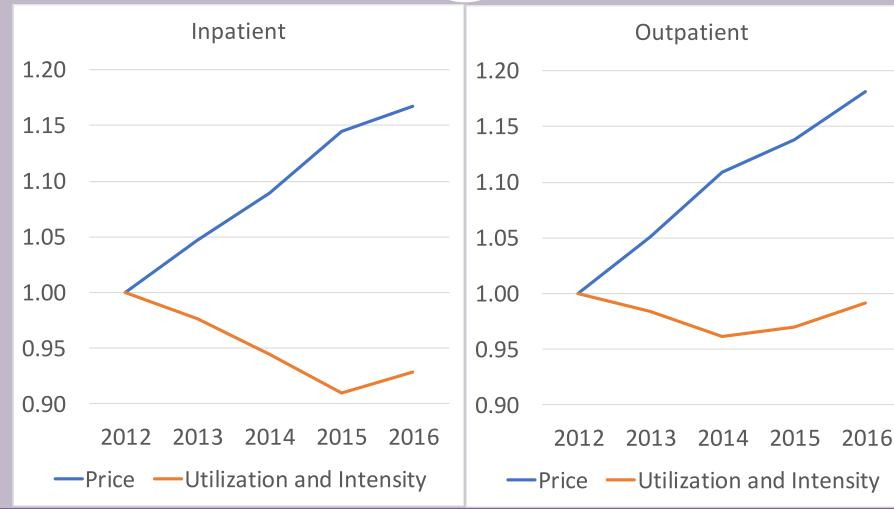
- Prices paid by private health plans
  - higher and growing faster than Medicare
  - o increased spending on hospital care driven by prices, not utilization



## Inpatient Use Continued to Decline but Prices Rose Substantially



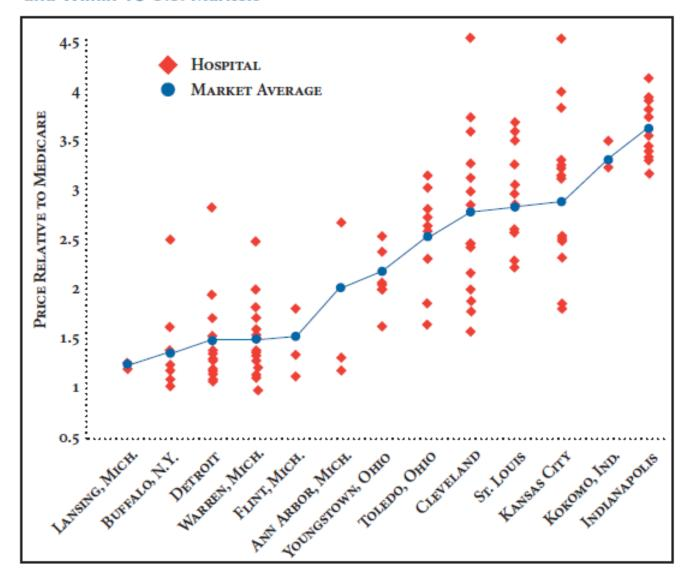
#### **Outpatient Prices Drove Spending Growth**



## What Do We Know Already?

- Prices paid by private health plans
  - higher and growing faster than Medicare
  - o increases in spending driven by price growth, not utilization
  - vary widely from market to market, and from hospital to hospital within markets

#### Variation in Hospital Outpatient Prices for Privately Insured Patients Across and Within 13 U.S. Markets

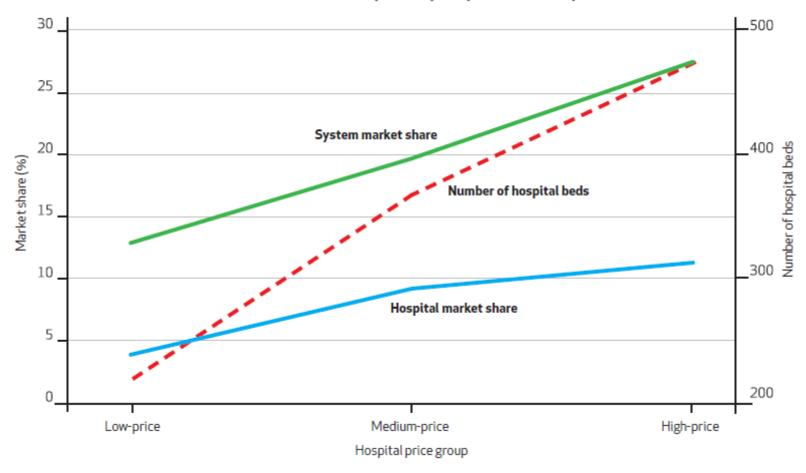


## What Do We Know Already?

- Prices paid by private health plans
  - higher and growing faster than Medicare
  - o price growth is driving increased spending, not utilization
  - o vary widely from market to market, and within markets
  - tend to be higher at large hospitals offering specialized services

## High-priced Hospitals Tend to be Large, and Part of Even Larger Systems

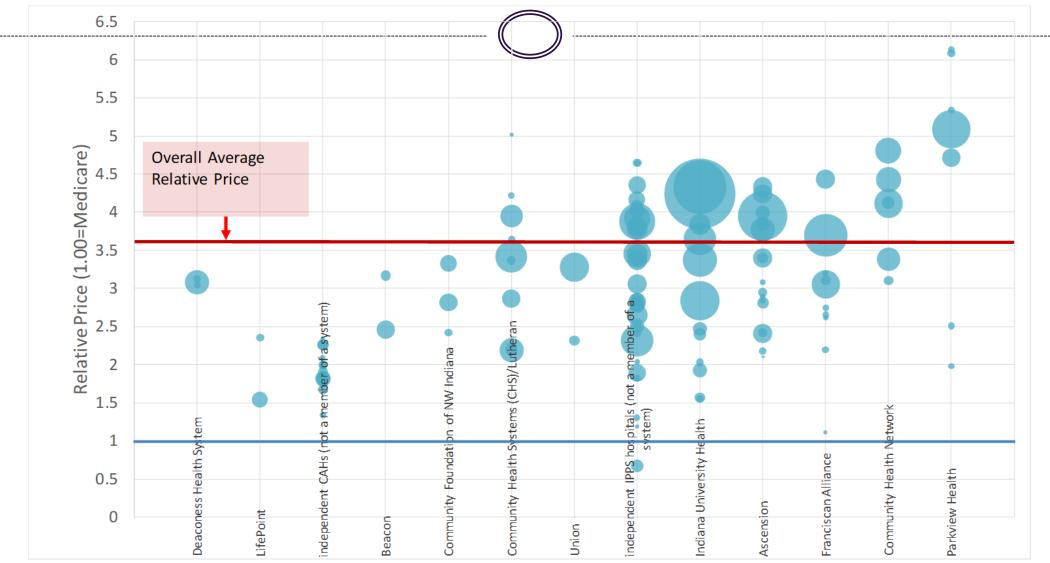
Size And Market Share Of 110 Short-Term General Hospitals, By Hospital Price Group, 2011



## What Do We Know Already?

- Prices paid by private health plans
  - higher and growing faster than Medicare
  - o price growth is driving increased spending, not utilization
  - o vary widely from market to market, and within markets
  - tend to be higher at large hospitals offering specialized services
  - outpatient prices very high and highly variable ... in Indiana
  - hospital prices rising ... in Indiana ... through mid-2016

## Outpatient Relative Prices in Indiana, by Hospital and System



#### What Do We Not Yet Know?

- o Is Indiana "normal"?
- Are hospital prices continuing to rise?
- Which hospitals and hospital systems are getting the highest prices in other states?
- Are those prices in line with the value they're providing?

## The Inspiration

### "Medicare Provider Utilization and Payment Data"

							Average	Average	Average
				Provider	Provider	Total	Covered	Total	Medicare
Provider Id	Provider Name	Provider Street Address	Provider City	State	Zip Code	Discharges	Charges	Payments	Payments
150001	JOHNSON MEMORIAL HOSPITAL	1125 W JEFFERSON ST	FRANKLIN	IN	46131	36	\$53,046.86	\$13,113.81	\$10,659.19
150002	METHODIST HOSPITALS INC	600 GRANT ST	GARY	IN	46402	109	\$89,941.98	\$13,836.61	\$11,843.11
150004	FRANCISCAN HEALTH HAMMOND	5454 HOHMAN AVE	HAMMOND	IN	46320	15	\$61,572.40	\$11,808.00	\$10,723.60
150005	HENDRICKS REGIONAL HEALTH	1000 E MAIN ST	DANVILLE	IN	46122	243	\$36,687.61	\$12,824.49	\$10,597.06
150006	LA PORTE HOSPITAL	1007 LINCOLNWAY	LA PORTE	IN	46350	86	\$73,898.58	\$11,790.85	\$10,592.76
150007	COMMUNITY HOWARD REGIONAL HEALTH INC	3500 S LAFOUNTAIN ST	кокомо	IN	46902	54	\$79,190.02	\$12,903.04	\$10,181.76
150008	ST CATHERINE HOSPITAL INC	4321 FIR ST	EAST CHICAGO	IN	46312	31	\$48,961.77	\$14,378.19	\$12,316.65
150009	CLARK MEMORIAL HOSPITAL	1220 MISSOURI AVE	JEFFERSONVILLE	IN	47130	210	\$32,225.13	\$11,886.59	\$10,060.93
150010	ST VINCENT KOKOMO	1907 W SYCAMORE ST	кокомо	IN	46904	140	\$53,209.39	\$12,247.44	\$10,442.99
150011	MARION GENERAL HOSPITAL	441 N WABASH AVE	MARION	IN	46952	108	\$61,602.81	\$12,961.06	\$11,217.88
150012	SAINT JOSEPH REGIONAL MEDICAL CENTER	5215 HOLY CROSS PKWY	MISHAWAKA	IN	46545	463	\$54,654.92	\$14,398.14	\$9,584.75
150015	FRANCISCAN HEALTH MICHIGAN CITY	301 W HOMER ST	MICHIGAN CITY	IN	46360	101	\$59,559.87	\$12,888.41	\$10,561.65
150017	LUTHERAN HOSPITAL OF INDIANA	7950 W JEFFERSON BLVD	FORT WAYNE	IN	46804	33	\$92,398.45	\$12,046.76	\$10,956.94
150018	ELKHART GENERAL HOSPITAL	600 E BLVD	ELKHART	IN	46514	297	\$69,215.93	\$15,436.71	\$10,099.30
150021	PARKVIEW REGIONAL MEDICAL CENTER	11109 PARKVIEW PLAZA DRIVE	FORT WAYNE	IN	46845	136	\$79,105.49	\$13,583.56	\$11,052.04
150022	FRANCISCAN HEALTH CRAWFORDSVILLE	1710 LAFAYETTE RD	CRAWFORDSVILLE	IN	47933	24	\$60,852.92	\$13,469.75	\$12,188.75
150023	UNION HOSPITAL INC	1606 N SEVENTH ST	TERRE HAUTE	IN	47804	292	\$71,810.22	\$13,610.82	\$11,584.17
150024	ESKENAZI HEALTH	720 ESKENAZI AVENUE	INDIANAPOLIS	IN	46202	84	\$57,809.45	\$19,373.19	\$17,784.58
150026	GOSHEN GENERAL HOSPITAL	200 HIGH PARK AVE	GOSHEN	IN	46526	89	\$50,120.20	\$12,633.08	\$10,198.64

## The Inspiration

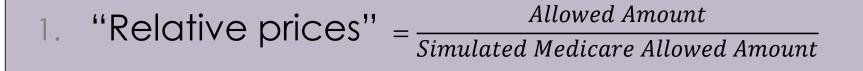


## National Study ("RAND 2.0") Methods and Data

## Our Approach

- Obtain claims data from
  - self-funded employers, APCDs, health plans
- Measure prices in two ways
  - relative to a Medicare benchmark
  - price per casemix weight
- Create a <u>public</u> hospital price report
  - will be posted online, freely downloadable
  - named facilities and systems
  - o inpatient prices and outpatient prices
- Create <u>private</u> hospital price reports for selffunded employers

## Two Ways to Measure Hospital Prices



#### adjusted for

- casemix
- local wages
- teaching
- uncompensated care

comparable across service lines

2. "Price per casemix weight"

$$= \frac{Allowed\ Amount}{Casemix\ weights}$$

adjusted for

casemix
 not comparable across
 service lines

## Why Compare to Medicare?

- Largest purchaser of health care in the world
- Sets industry standards
- Prices and methods are empirically based and transparent
- Medicare prices intended to be fair
- Uses quality measures/value-based payment

### What are the 4 Ds?

#### Comparisons ...

- o over time
- o across states
- o among named hospitals and hospital systems
- across service lines (inpatient/outpatient)

## National Study ("RAND 2.0") Preview of Findings

"PREVIEW" INCLUDES CLAIMS DATA AVAILABLE CURRENTLY

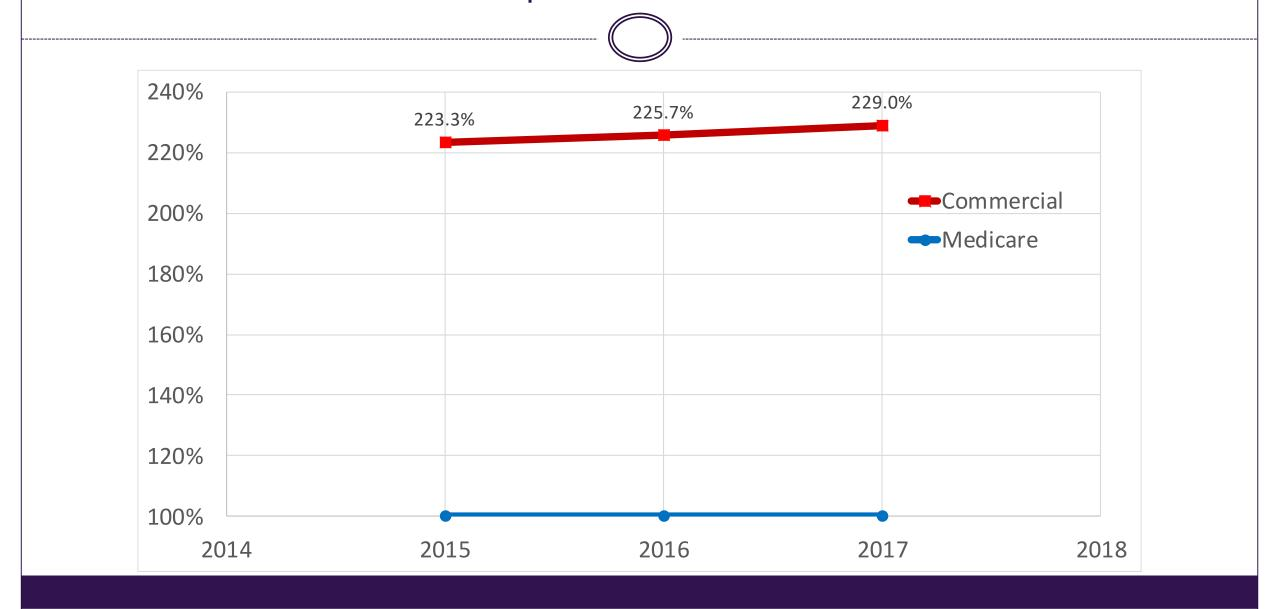
FINAL REPORT WILL INCLUDE ADDITIONAL CLAIMS DATA, HOSPITALS, AND STATES

## Scope of the Study

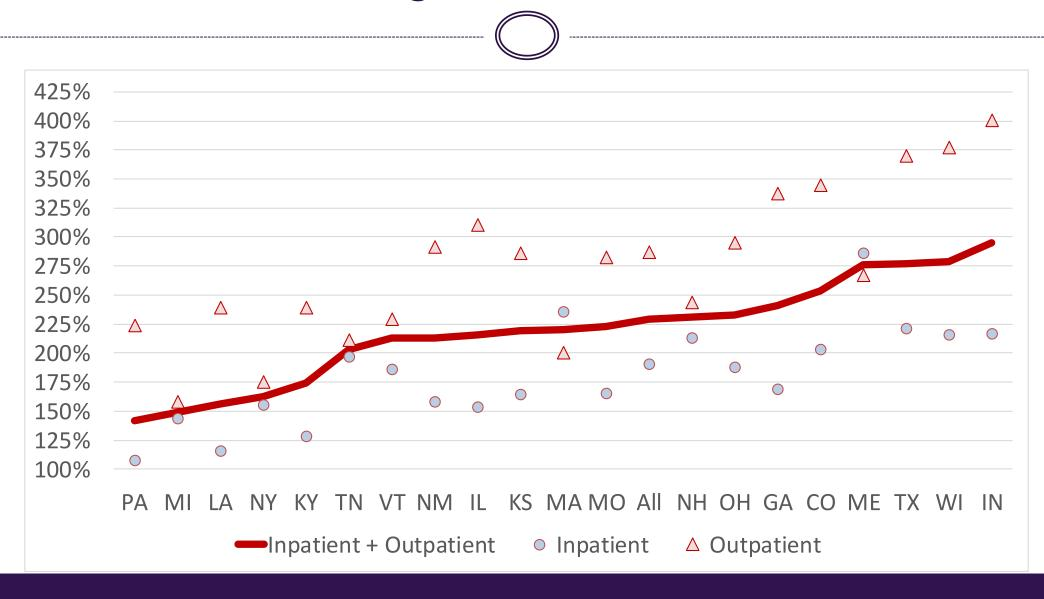
Services	Hospital inpatient, hospital outpatient
States	CO, GA, IL, IN, KS, KY, LA, MA, ME, MI, MO, MT*, NH, NM, NY, OH, PA, TN, TX, VT, WI, WY*
Years	2015-7**
Hospitals	1222 short-stay general medical/surgical
Allowed amount (2015-7)	\$12.3B, \$6.0B inpatient and \$6.3B outpatient
Claims (2015-7)	310k inpatient stays, 13.5M outpatient lines
Data sources	2 all payer claims databases, many health plans, ~40 self-funded employers***
Funders	RWJF, NIHCR, self-funded employers (not health plans, or hospitals)

<sup>\*:</sup> not included in this preview; \*\*: NH,CO: 2012-7, IN: 2013-2017, MI,LA: 2015-2018; \*\*\* ~20 are included in this preview.

## All-State Trends in Hospital Prices Relative to Medicare



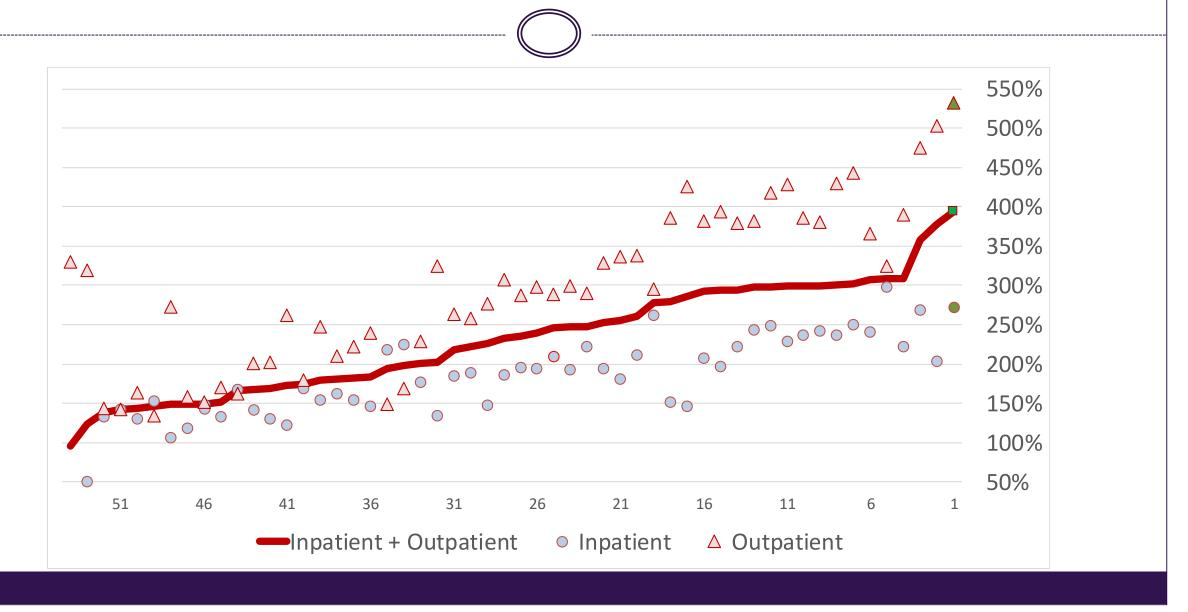
## State Average Relative Prices, 2017



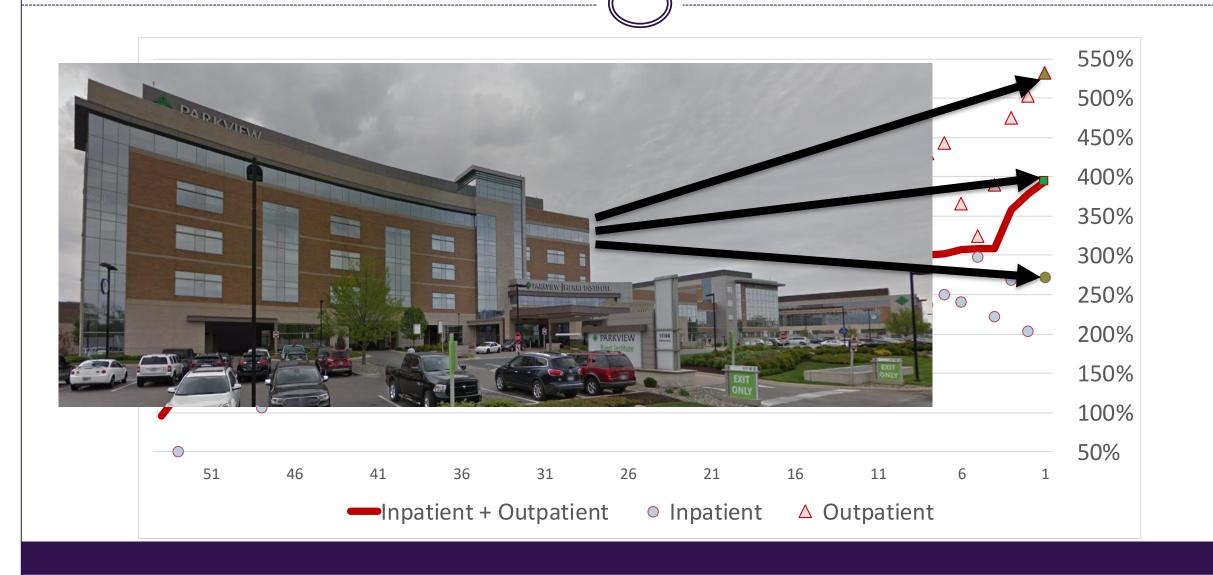
### State Trends in Relative Prices, 2015-7



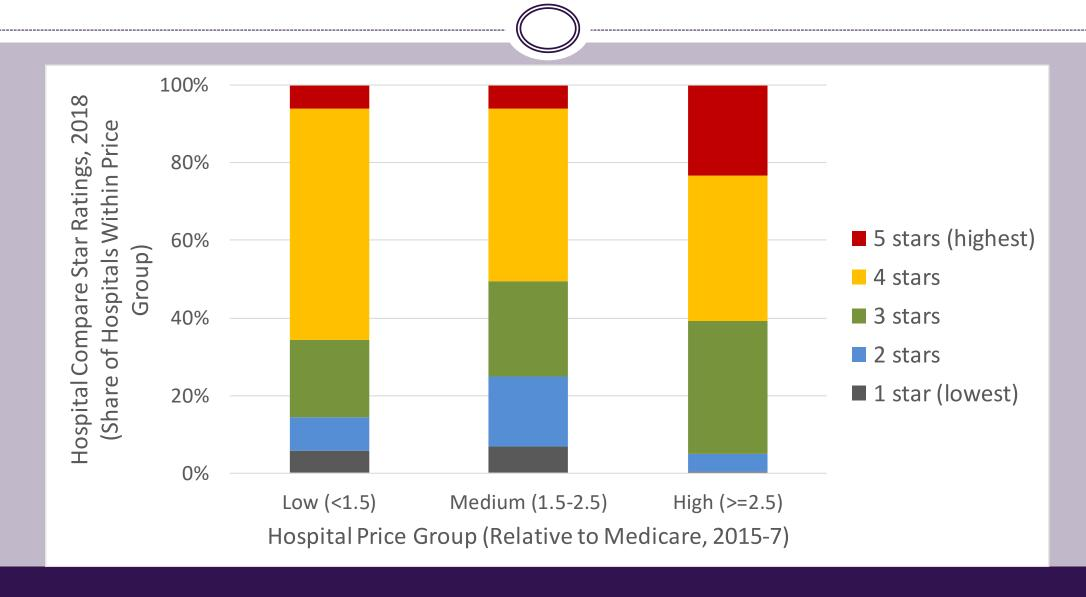
## Large System Average Prices, 2015-7



## Which Hospital System is the Highest-Priced?



### There Are Good, Low-Priced Hospitals Out There



## Takeaways

## Takeaway #1: Markets Need Information

- "Chaos behind a veil of secrecy" (Uwe Reinhardt)
- o "Where there's mystery there's margin"
- Consolidated markets + secrecy
  - ⇒ highest health care prices in the world
  - ⇒"ABI" (anywhere but Indiana)
- Employers have a fiduciary duty to spend prudently
  - ⇒ need to know how, and how much, they are paying

## Takeaway #2: How You Pay Matters

- How does Medicare pay?
  - base \$ \* facility-specific adjustments \* casemix + outliers + bonuses
  - grows based on wages, assumes productivity increases
- How do self-funded employers pay?
  - details are considered a "trade secret"
  - o mix of multiple-of-Medicare, fixed rates, discounted charges
- Discounted charges allow price inflation and wide variation

## Takeaway #3: Options for Employers

- Impose market discipline
  - move away from discounted-charge contracts, toward fixed-rate contracts
  - find out what those fixed rates are, and how they compare to benchmarks
  - be willing to move patient volume away from low-value providers
  - be willing to switch TPAs
  - form purchasing alliances
- Hand off responsibility for negotiating prices
  - support Medicare for All or Medicare buy-ins
  - support state-based rate setting

## Acknowledgements

EMPLOYERS' FORUM OF INDIANA
ROBERT WOOD JOHNSON FOUNDATION
NATIONAL INSTITUTE FOR HEALTH CARE REFORM
IBM WATSON HEALTH
CENTER FOR IMPROVING VALUE IN HEALTH CARE (CIVHC)
NEW HAMPSHIRE COMPREHENSIVE HEALTH CARE INFORMATION SYSTEM
COLORADO BUSINESS GROUP ON HEALTH
THE HEALTH FOUNDATION OF GREATER INDIANAPOLIS, INC.
HOUSTON BUSINESS COALITION ON HEALTH
NEW MEXICO COALITION FOR HEALTHCARE VALUE
ECONOMIC ALLIANCE FOR MICHIGAN

## Thank You!

**CONTACT: CHAPIN WHITE** 

**CWHITE@RAND.ORG** 202-203-0260

**@CHAPINWHITE**