Specialty Pharmacy Carve-out Medical & Prescription Plans

Employer's Forum of Indiana February 25, 2021

Candace Shaffer, MS, CWPM Senior Director, Benefits



About Us

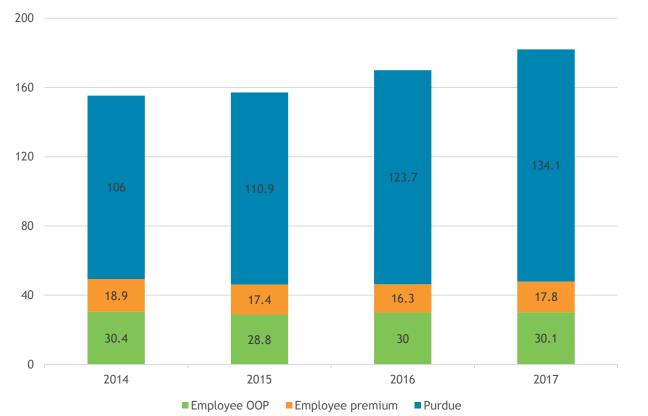
- One of the nation's leading research institutions with a reputation for excellent and affordable education
- Three campuses / Four locations differing needs and resources
 - 12,548 active eligible employees and inactive populations
 - 24,816 total members (employees, spouses, dependents)
 - 100% in CDHP

Benefit Department Goals

- 1. To provide high-quality, affordable, family-friendly benefit offerings to meet the needs of our diverse workforce
- 2. Reshape healthcare at Purdue and disrupt that which needs disrupting



Healthcare Expenditures – Overall 2014-2017



2014 - 2017

2014

- Three plans (2 HDHP; 1 PPO)
- Anthem contract; savings used to reduce employee premiums

2015-2016

- No employee premium increases
- Added free preventive dental
- Added autism and bariatric coverages

2017

- Direct agreement for on campus labs
- Imaging/radiology offered at Student Health Center
- New onsite employee clinic operator
- Healthy Boiler provided additional financial incentives for wellness activities and education
- Employee premium increase (4%)

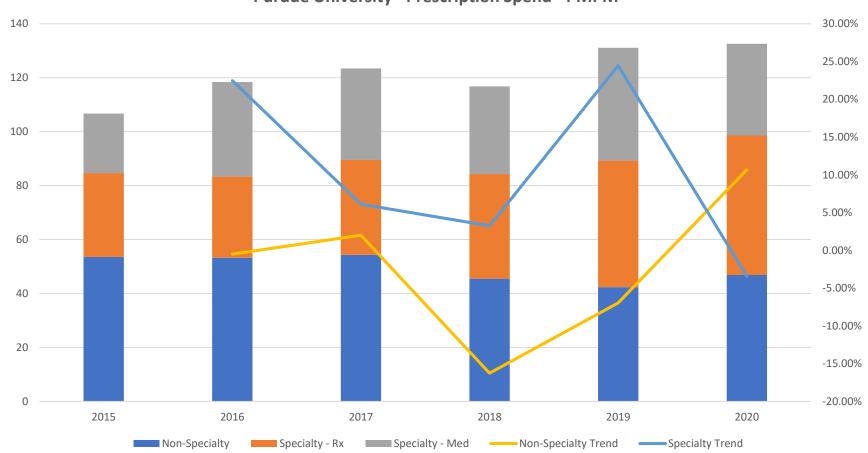


Change in Focus





Pharmacy Expenditures and Trend



Purdue University - Prescription Spend - PMPM



Change in Focus

- Member level prescription drug cost saving notifications
- Right drug right channel
- Tighter prior authorization process
- Specialty and non-specialty formulary optimization
- Management of manufacturer assistance
- High performing specialty pharmacy network
- High cost case management





Concierge Services – Non Specialty



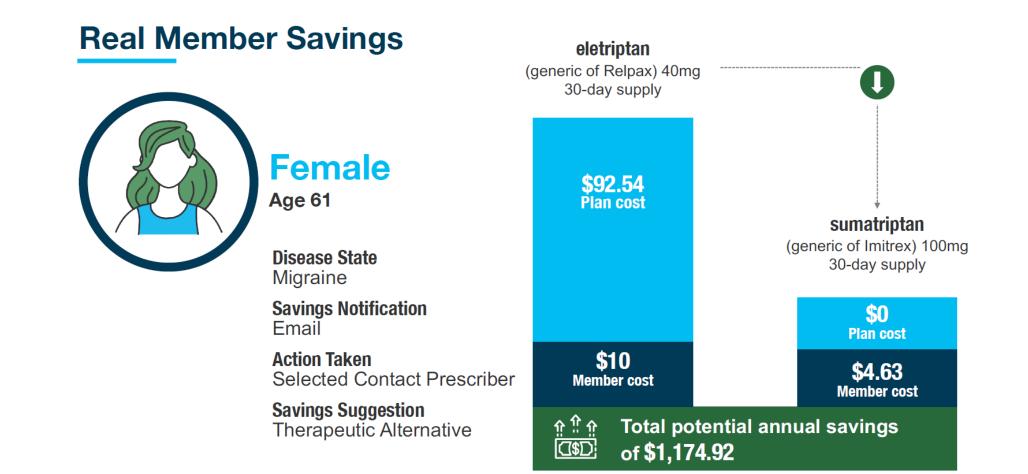
Rx Savings Solutions

Automatically alerts you with an email or text if you are paying too much for your prescription

- Locate better prices for your prescription drugs
- Identify medications with a lower out-of-pocket cost
- Dosage options that save money
- Search and compare prices
- Speak with a certified pharmacy technicians for personal assistance



Concierge Services – Non Specialty





Concierge Services – Non Specialty

You **can** do something about **prescription drug costs.**

Hundreds of thousands of dollars in prescription drug savings are still on the table for all Purdue members!

Activate your account today to see what you could save!



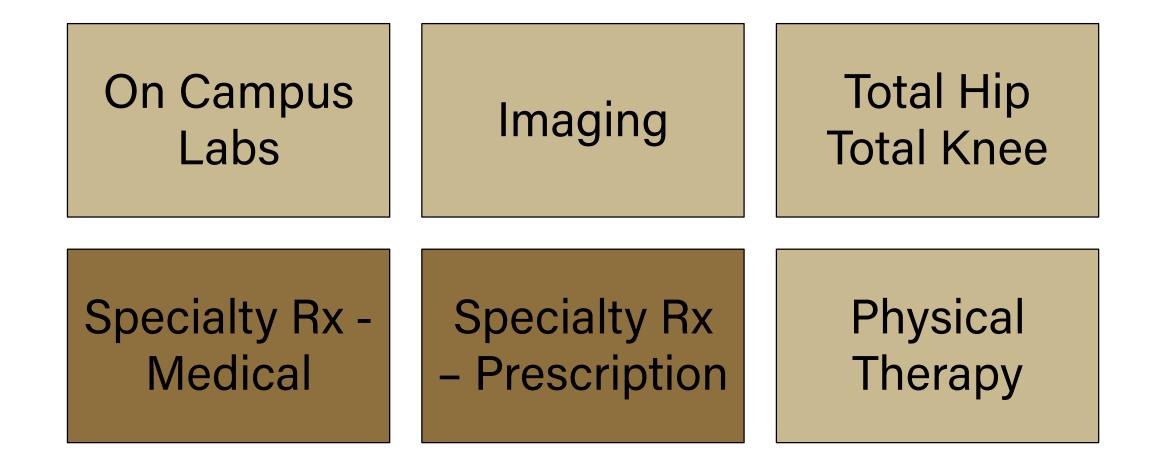


Communication and Education Continues to be Key!

- Direct Mail Campaign
- Registration drive
- Testimonials



Direct Agreements





Why?

- 1-2% of total prescription volume, but 46% of total Rx dollars
- Need is chronic medications are needed for years, if not lifetime
- Better prior authorization process focus on complex cases and individual outcomes
- Variances in Site of Care for patient cost and comfort
- Co-Pay Assistance to support employee maximizing opportunities

Selection

- Key criteria:
 - Provider qualifications and experience
 - Prior experience with carve out
 - Patient care experience including communication
 - Patient outcomes key to process
 - Cost



ARCHIMEDES

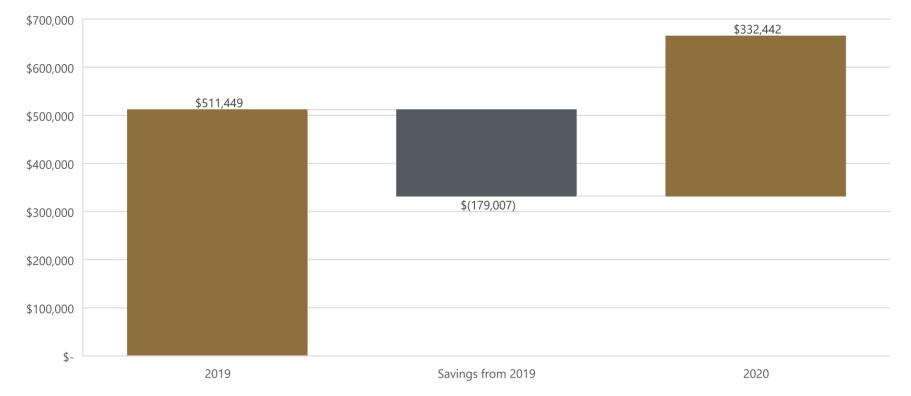
J-Codes within Medical Plan

- Began with one prescription
- Identified members and providers
- Communication Purdue and Archimedes
- Manage the member experience
- Clinical Review
- Site of Care
- Transition Determination
- Ongoing Monitoring Quality and Outcome



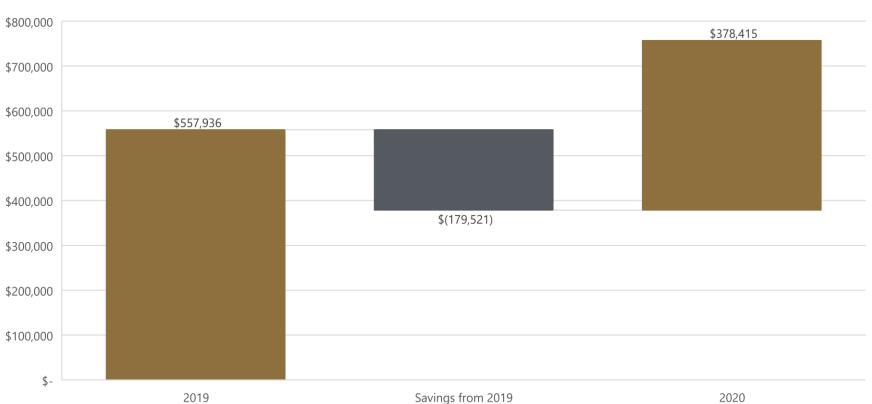
Projected Remicade Savings















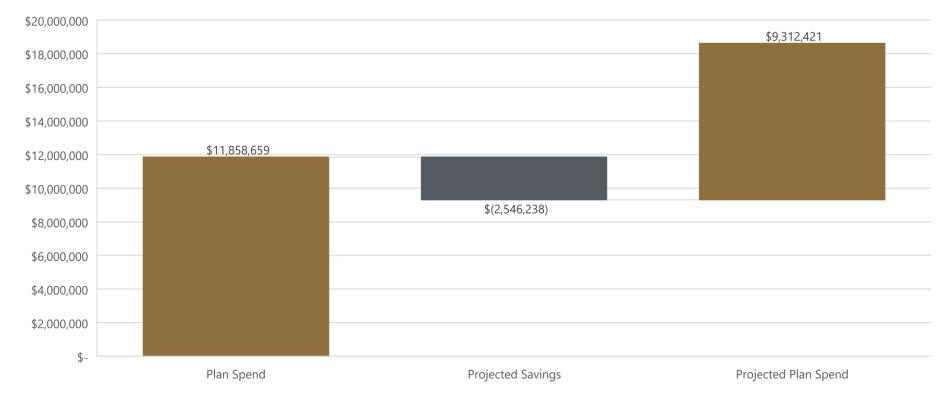
Specialty within Prescription Plan

- Full carve out from PBM
- Identified members and providers
- Clinical Review Considered open PA expiration dates
- Communication Purdue and Archimedes
- Site of Care
- Transition Determination
- Ongoing Monitoring Quality and Outcome



Projected Specialty Rx Savings







Projected Savings – Specialty Spend in Prescription and Medical Plans

	Effective Date	Actual 2020 Savings	Projected 2021 Savings
		% of Program Targeted Claims	% of Program Targeted Claims
Rx Savings Solutions	1/1/2020	-1.99%	-0.05%
2020 Remicade Carve-out	1/1/2020	-32.17%	N/A
Archimedes Management/Copay Assistance Impact	1/1/2021	N/A	-21.47%
J-Code Carve-out Expansion Expected Impact	11/1/2020	N/A	-46.02%



Healthcare Expenditures – Overall 2014 - 2020

